



# Northern Ireland Agricultural Market Report

# **A National Statistics Publication**

Volume 80 Quarter 4 ( 2017 )

Enquiries to: William Taylor Economics & Evaluations Branch Room 817 Dundonald House Upper Newtownards Road Ballymiscaw Belfast BT4 3SB Telephone (028) 90524640
Email aeb.econstats@daera-ni.gov.uk
Twitter @ DAERAstats
This report is also available Free of
Charge on the Department's website www.daera-ni.gov.uk

If you have a hearing difficulty you can contact the Department via the textphone on (028) 90524420



National Statistics are produced to professional standards as set out in the National Statistics Code of Practice. They undergo regular quality assurance reviews to ensure that they meet customer needs. They are produced free from any political interference. You can find National Statistics on the Internet - go to www.statistics.gov.uk

@ Crown Copyright 2017

## 11th January 2018

# A National Statistics publication

# 1. FINISHED CATTLE (pence per kg deadweight)

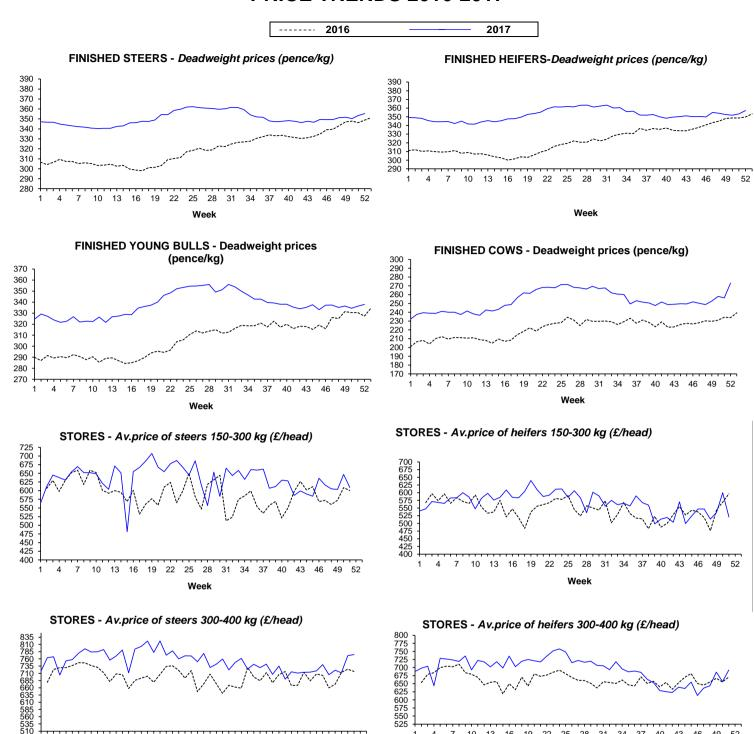
Average deadweight prices from meat plants for EU price reporting purposes.

Week ending: 30 Dec 17									
		% change from						% change from	
Steers	No.	Price	23 Dec 17	24 Dec 16	<b>Young Bulls</b>	No.	Price	23 Dec 17	24 Dec 1
U2	111	363.90	+1.1%	+2.1%	U2	19	353.10	+1.6%	+5.0%
U3	249	365.10	-0.2%	+1.8%	U3	28	358.10	+0.1%	+3.2%
U4	42	359.20	-2.2%	+1.5%	R2	31	349.80	+0.8%	+0.8%
R3	385	362.40	+0.2%	+1.5%	R3	31	352.10	+0.6%	+1.4%
R4	154	360.30	-0.4%	+0.5%	O2	56	331.40	+1.6%	+3.0%
03	405	354.50	+0.6%	+2.0%	03	31	334.20	-0.3%	+1.6%
04	148	354.90	+0.3%	+1.7%	All Grades	265	338.02	+0.5%	+3.3%
All Grades	1,860	355.41	+0.6%	+1.9%					
Heifers					Cows				
U2	40	361.70	+0.7%	+1.2%	R3	48	308.00	+2.0%	+13.0%
U3	160	366.00	+0.5%	+1.8%	R4	40	305.50	+1.8%	+11.7%
U4	79	360.30	-0.6%	+0.3%	O2	22	277.60	+2.8%	+13.5%
R2	62	360.50	+1.5%	+2.1%	03	105	278.70	+0.1%	+9.2%
R3	362	361.60	-0.2%	+1.6%	04	54	280.90	+0.7%	+9.1%
R4	294	358.30	-0.2%	+1.0%	P2	65	236.40	+1.2%	+10.6%
02	35	345.20	-0.5%	+2.2%	P3	39	253.90	+0.0%	+8.0%
03	227	358.40	+1.9%	+2.9%	All Grades	473	273.13	+6.6%	+16.8%
04	202	355.80	+1.7%	+1.7%					
All Grades	1,582	357.15	+1.1%	+2.1%					
2. FINISHED CLEAN SHEEP (pence per kg deadweight)					Week ending:	30 Dec 17			
Average deadweight prices from both liveweight & deadweight centres.					Lambs	3,696	379.89	+3.5%	_
/werage aca	aweignt pri		ive weight a dea	aweight centres.	Hoggets	-	-	-	_
					11098613	3,696	379.89	+3.5%	-
3. FINISHED	CLEAN P	GS (pence p	er kg deadwo	eight)	Week ending:	30 Dec 17			
Estimated average deadweight prices.					<b>3</b>		147.93	-0.2%	+3.8%
4. BROILER (	CHICKENS	S (nence ner	kg liveweigh	+)	Week ending:	30 Dec 17			
			poultry slaught	•	Treek ending.	00 200 17	75.45	+1.2%	+6.5%
		·			0-147				
5. HAY, STRAW & SILAGE (£ per bale) Month:  % change from				Oct 17			0/ aha	o from	
		Drice	_				Drice	% chang	
Hay (cmall a	auara)	Price	Aug 17	Sep 16	Ctross (orgali access)		Price	Aug 17	Sep 16
Hay (small so	quare)	2.69	+1.9%	+12.1%	Straw (small square)		2.25	+4.7%	+20.3%
Silage		25.50	+12.3%	+64.5%	Straw (large round)		21.10	+12.2%	+50.7%

Date: 11th January 2018 Volume 80 Number 52

6. POTATO	ES (£ per tonne)		Month:	Sep 17	a. 1			
_	arm producer prices, incl act, from a survey of prod	First earlies Washing Sampl Processing Merchant trade		Price 139.87 140.30 146.94	% chan Jul 17 -32.2% -14.6% +2.1%	ge from Aug 16 -0.1% -11.2% +5.0%		
			Week ending:	30 Dec 17		% change from		
	( <b>£ per tonne)</b> ce as quoted in AHDB NI	Market Report.	Wheat Barley		-	23 Dec 17 - -	24 Dec 16 - -	
	IG AND STORE LIVES		Week ending:	30 Dec 17 Price	Av.	% chan	ge from	
STORE CATTLE	Steers: Heifers:	150-300 kg 300-400 kg 400-500 kg Over 500 kg 150-300 kg 300-400 kg	Number Li	Range	Price	23 Dec 17	24 Dec 16	
SUCKLED CALVES	Steers: Heifers:	Over 500 kg Under 200 kg Over 200 kg Under 200 kg Over 200 kg			osed for the pilday Period			
BREEDING CATTLE	Dairy: Sucklers:	Cows/heifers in milk Cows in calf Springing heifers Cows/heifers & calf at foot Cows in calf Springing heifers	- - - - -	- - - - -	- - - - -	- - - - -	- - - - -	
OTHER CATTLE		Cull cows for slaughter Dropped calves for rearing	- - -	- - -	- - -	-	- - -	
BREEDING SHEEP	Ewes/Hoggets:  Ewe Lambs:  Ewes/Hoggets with Lamb(s) at Foot:	Blackface/Blackface cross Other Breeds Blackface/Blackface cross Other Breeds Blackface/Blackface cross Other Breeds	- - - - - -		- - - -	- - - - -	- - - - -	
OTHER SHEEP	Cull Ewes: Cull rams Store lambs	Blackface/Blackface cross Other Breeds	- - -	- - -	- - -	- - -	- - -	

# **PRICE TRENDS 2016-2017**



© Crown Copyright 2017

10

13 16

19

28

Week

37

**ECONOMICS AND EVALUATION BRANCH** DEPARTMENT OF AGRICULTURE ENVIRONMENT AND RURAL AFFAIRS

13

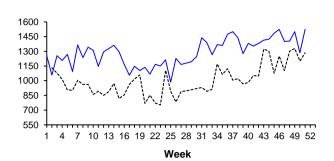
19

Week

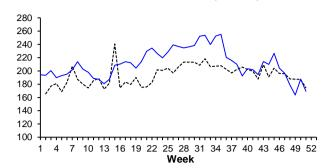
40 43

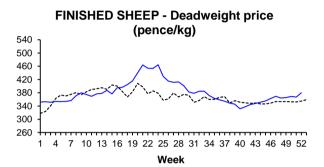


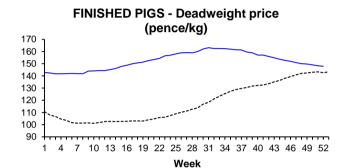
#### DAIRY COWS & HEIFERS IN MILK (£/head)



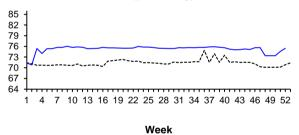
### DROPPED CALVES (£/head)

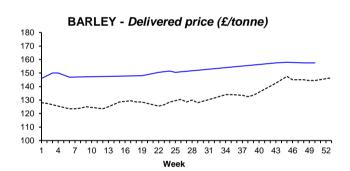


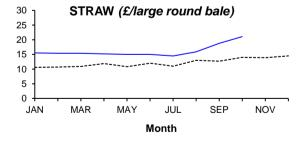


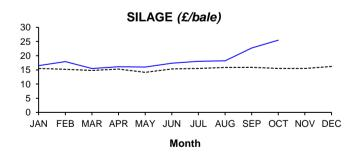












Notes: All graphs are based on average prices published in DAERA's weekly Agricultural Market Report.

All week numbers are based on a calendar year.

### © Crown Copyright 2017